



California Wheat An Overview of Markets & Structural Changes Over the Past Year.

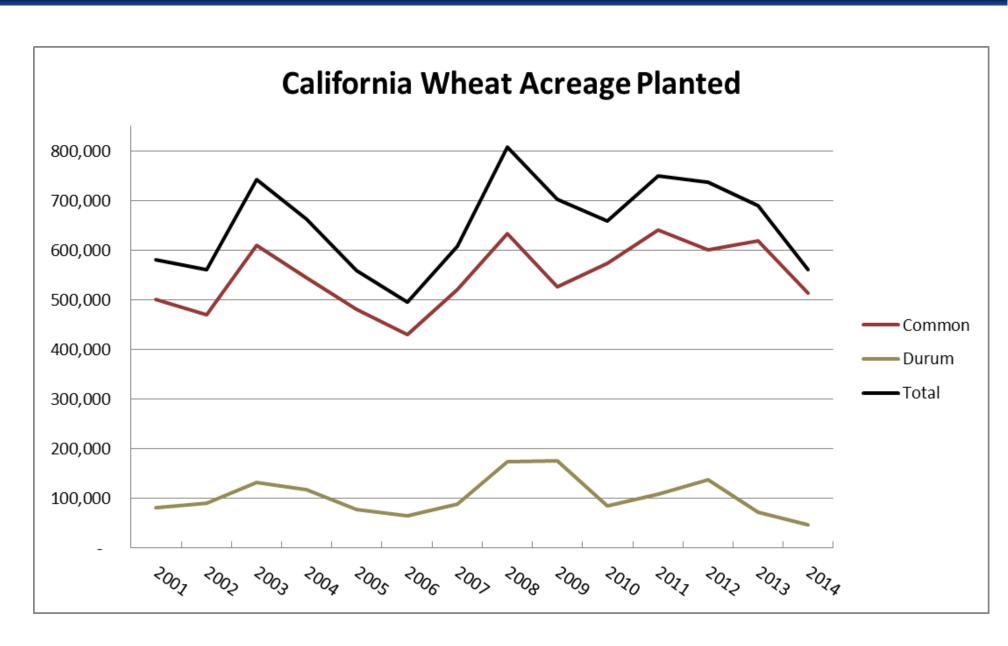
2014 California Wheat Collaborator Meeting November 6, 2014 UC Davis



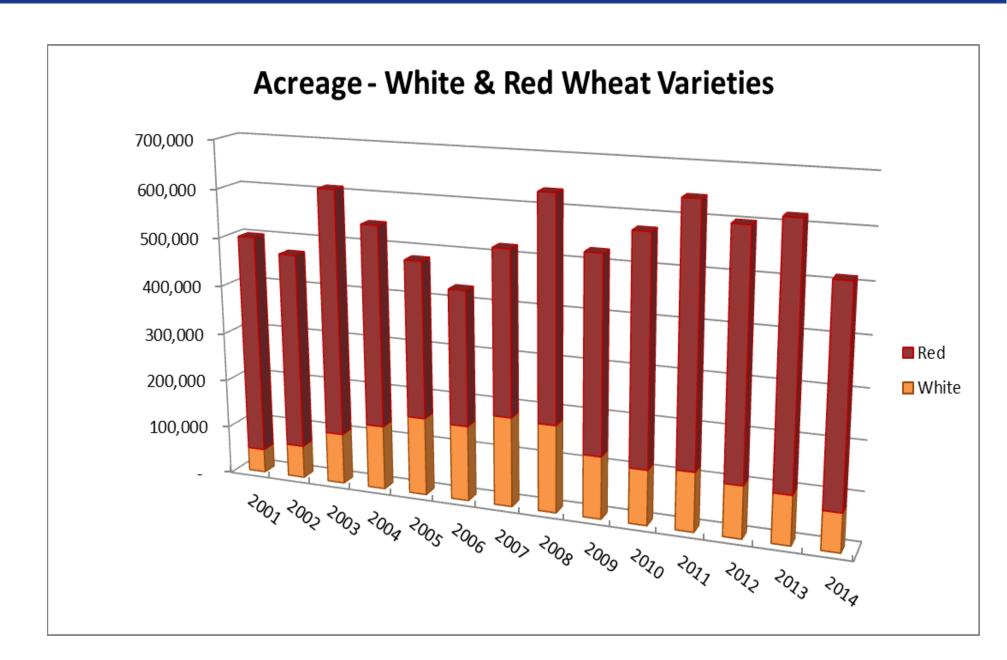
Topics of this Presentation

- We will:
 - Look at some production history of California wheat
 - Look at some wheat market price history
 - Look at wheat basis
 - Look at changes to milling ownership in the State
 - Discuss Implications
- We note:
 - History is easy to look at. It's the forward look that has significant error potential; but we all need a starting point to begin the dialog.







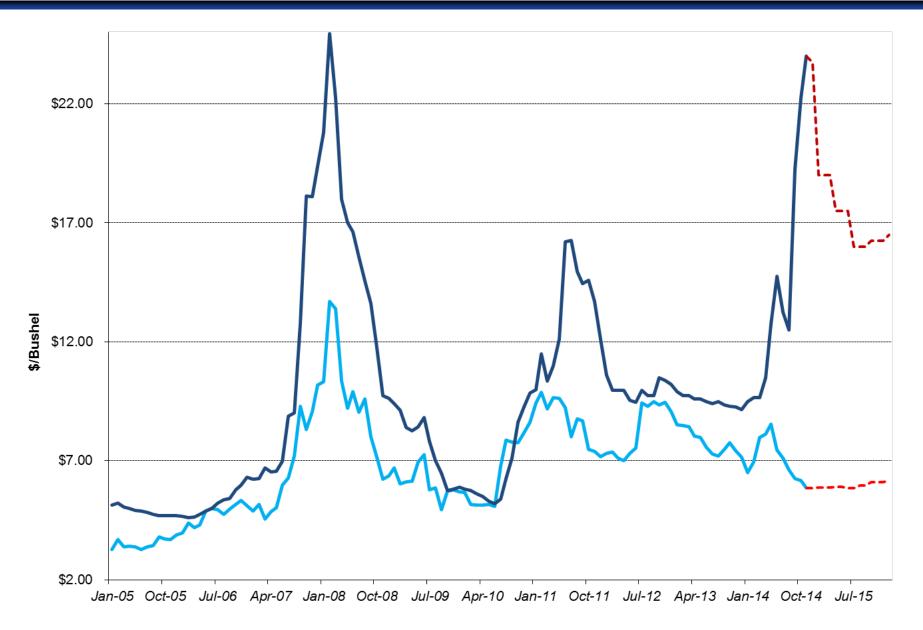


Wheat Acreage & Wheat Production

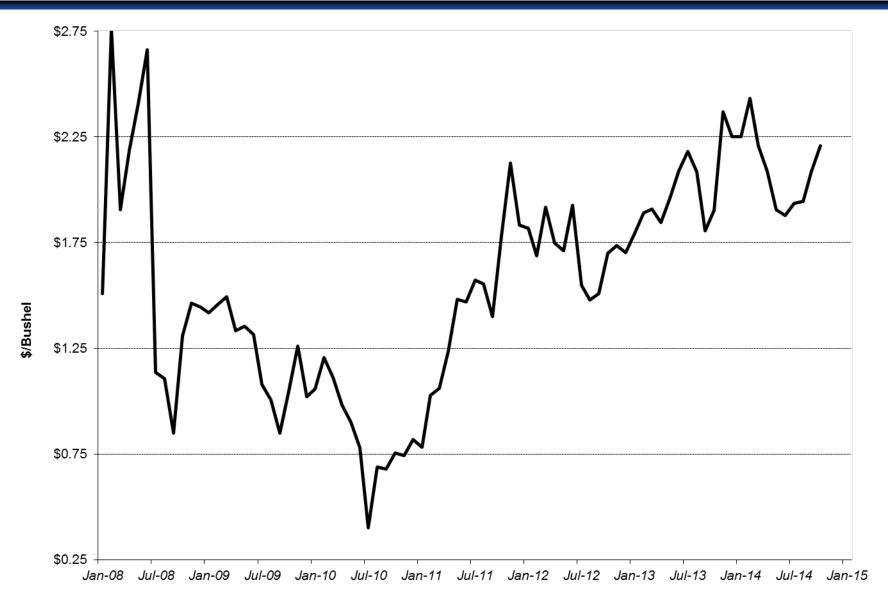












California Flour Mills



Beginning of 2014:

- > Horizon Milling
 - San Bernardino 18,500 cwt.
 - Stockton 15,000 cwt.
 - Los Angeles 15,000 cwt.
- > ConAgra Mills
 - Colton 12,000 cwt.
 - Oakland 15,000 cwt.
- > Miller Milling
 - Fresno 15,000 cwt.
- > Cereal Food Processors
 - Los Angeles 14,700 cwt.
- > ADM Milling
 - Los Angeles 11,800 cwt.
- > General Mills
 - Los Angeles 10,700 cwt.
- > Giusto's Flour Mills
 - San Francisco 2,500 cwt.
- Lacey Milling
 - Hanford 2,000 cwt.
- > Bay State Milling
 - Woodland

November 2014:

- > Ardent Mills
 - San Bernardino 18,500 cwt.
 - Stockton 15,000 cwt.
 - Colton 12,000 cwt.
- > Miller Milling
 - Oakland 15,000 cwt.
 - Los Angeles 15,000 cwt.
 - Fresno 15,000 cwt.
- > Grain Craft
 - Los Angeles 14,700 cwt.
- > ADM Milling
 - Los Angeles 11,800 cwt.
- > General Mills
 - Los Angeles 10,700 cwt.
- > Giusto's Flour Mills
 - San Francisco 2,500 cwt.
- > Lacey Milling
 - Hanford 2,000 cwt.
- Bay State Milling
 - Woodland



Many Questions Remain Open:

- Wheat moving to forage what are implications?
- California Water Limitations Drought resistance/tolerance a priority?
- Inflationary pressures vs. Offsetting factors.
- > Recent Financial Analysis by GE Capital:
 - "Very bullish US\$ beginning of a multi-year bull cycle for the US\$, thus in turn bearish US Commodity prices.
 - Positive US economy driven by:
 - Consumer wealth at all time high due to increased savings and paying down of debt – particularly mortgage debt over past 5 years.
 - Lower energy prices will provide money for consumers.
 - Fed will begin increasing interest rate 25 BP per quarter beginning in Q2, 2015 and increase 25 BP each quarter after for five consecutive quarters after.

Lots of Moving Parts....